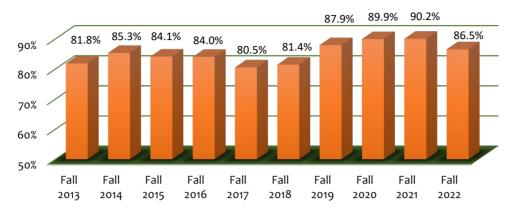


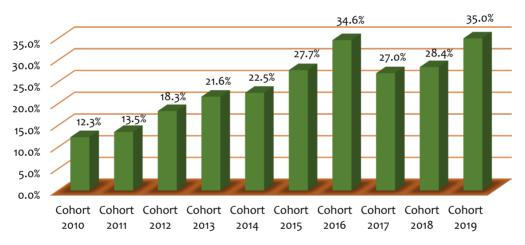
Retention and Graduation Rate Overview

Figure 12: Historical Full-time FTIC Second Year Retention Rates



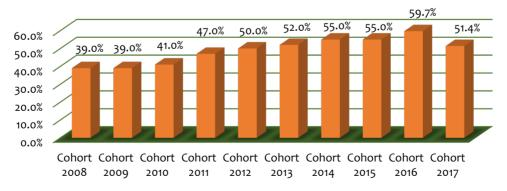
Source: State Retention Data Files from 2012-2013 to 2022-2023

Figure 13: Full-time FTIC Four-Year Graduation Rates



Source: 2023 Accountability Plan

Figure 14: Full-time FTIC Six-Year Graduation Rates



Source: 2021, 2022 and 2023 Accountability Plans